TRADE COIN CLUB

TCC Back Office Manual

Copyright© 2017 TRADE COIN CLUB. All Rights Reserved.

Table of Contents

IMPORTANT NOTICE ABOUT MULTIPLE ACCOUNT REGISTRATION

(RESTRICTIONS AND PENALTIES)

- 1 TCC Registration instructions
- 2 Dashboard features
- 3 Package purchasing instructions
- 4 ID registration instructions
- 5 BTC wallet, registration instructions
- 6 Withdraw instructions (profit commission reinvestment)
- 7 Wallet Funds instructions
- 8 Reinvestment of profit and commission instructions
- 9 Important notes
- 10 Transfer form
- 11 Footnotes

IMPORTANT NOTICE ABOUT MULTIPLE ACCOUNT REGISTRATION (RESTRICTIONS AND PENALTIES)

TCC, Trade Coin Club provides services to consumers according to the Belize law. Therefore all TCC rules are bound by Belize law. Users must comply to these rules and regulations.

As user, you are <u>only allowed 1 new account per person</u> (with no exception).

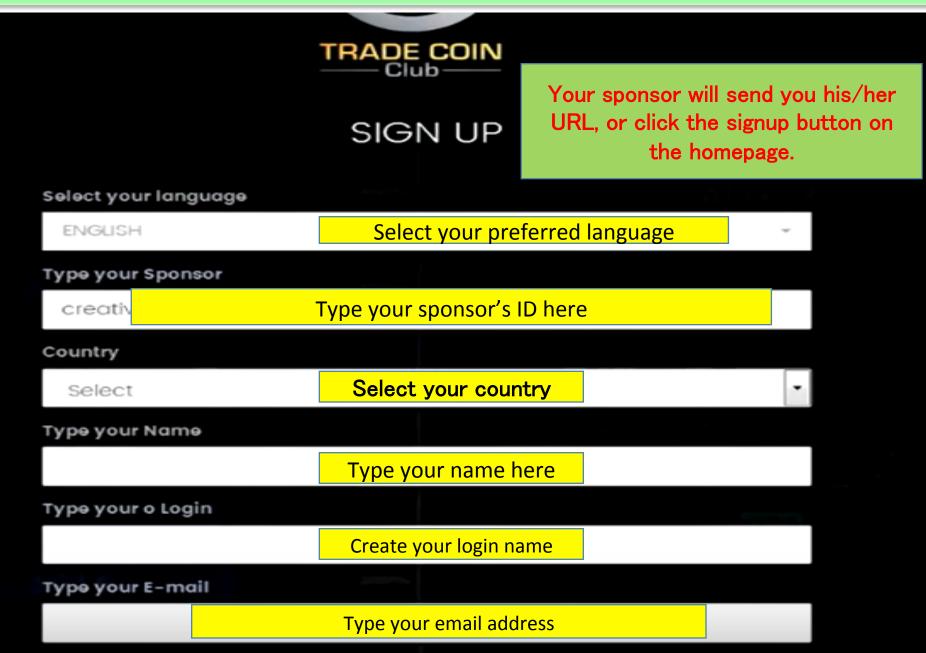
It is prohibited by law to have multiple accounts per person and if it is discovered, you will be faced with a frozen account and the loss of your investment and will be permanently banned from ever joining TCC.

After this has happened, you will be notified by email and you have to prove that your were not having more than one account!

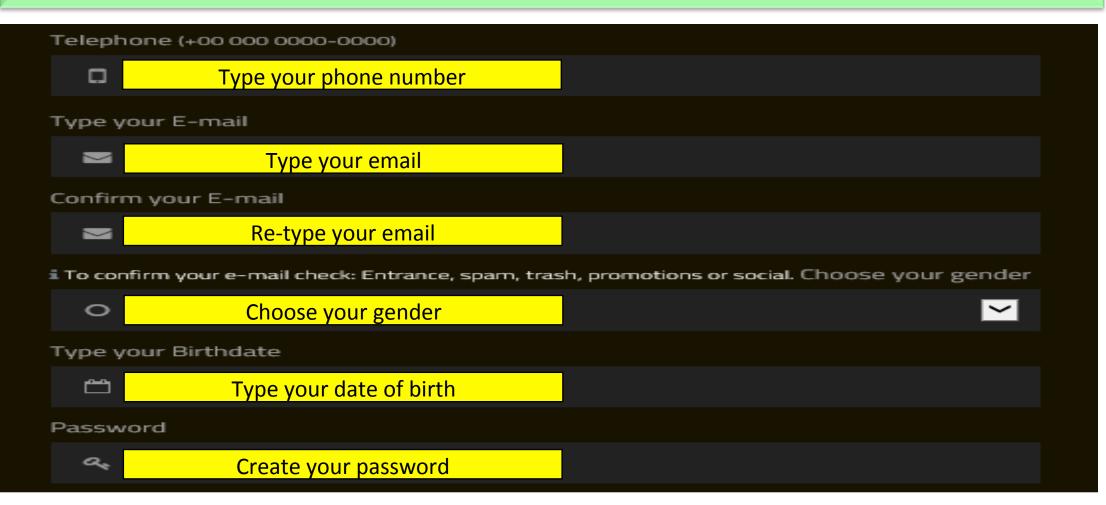
DO NOT TRY THIS! The consequences are very serious and people have been banned from the system already!

1.TCC – Registration instructions

1.TCC – Registration instructions $1 \neq 3$



1.TCC – Registration instructions 2/3



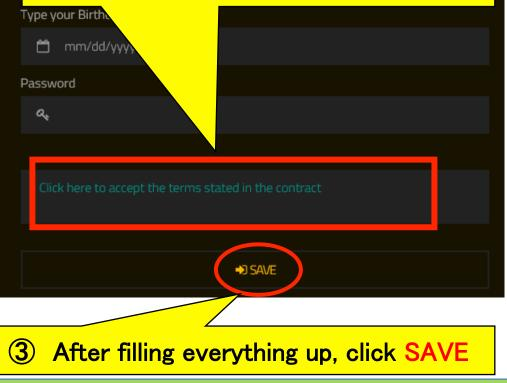
In some cases, you will see a "Passport or ID" box, in that case, please type your passport or drivers' license number. Read page 8 for details.

1.TCC - Registration instructions 3/3 VERY IMPORTANT!!

Terms of use

Type your E-mail

Password After you created a password, Click here to accept the terms stated in the contract



31. Arbitration and Waiver of Class Actions	
shall be BINDING ARBITRATION administered against Trade Coin Club any class action, class to the above arbitration agreement. In doing s Co	or claim arising out of or relating to this Agreement (including any alleged breach thereof) or the by the American Arbitration Association. You may not under any circumstances commence or m arbitration, or other representative action or proceeding. By using the Service in any manner, yo o, YOU GIVE UP YOUR RIGHT TO GO TO COURT to assert or defend any claims between you and be determin hy relief that eedings. Decision
22. Consult Your Own Ta	ature, click on I ACCEPT
The contents of the terms a	considered to be legal or tax advice, and each prospective member should consult with
her own counsel and advisors	ing a membership in Trade Coin Club. Prospective members are urged to consult with t
legal and tax advisors before pu	in Trade Coin Club.
33. Exclusive Membership Agreeme	
After the first thirty days of membership	III not be a member or sales representative of any multi-level marketing company invol
rice enering engliser neringe single	etermined by Trade Coin Club that you have violated this term, you will be notified and g
the sales or distribution of any Cryptocurry	
opportunity to cure. Should you fail to cure	pecified time period, you will may qualify for a potential refund as 50% of your initial inv
opportunity to cure. Should you fail to cure	pecified time period, you will may qualify for a potential refund as 50% of your initial invi- the trading platform, and your positions will be forfeited.
opportunity to cure. Should you fail to cure is less any amount received for commissions or	pecified time period, you will may qualify for a potential refund as 50% of your initial invi- the trading platform, and your positions will be forfeited.

COMPLETE THE REGISTRATION

After clicking "SAVE" you will receive an email confirmation for you to check your ID and PASSWORD

NOTICE FOR NEW REGISTRATIONS

Make sure when you register, that you provide either Drivers' license or Passport number or other valid official ID with number of your country.


If you skip this box at this point, your activation will be significantly delayed! You will need to contact the company personally and have it be put manually by a TCC staff member.

After completion of registration you will need to upload a picture of you holding your ID document (Driver's license, Passport, etc.) through back office in order to activate your account.


Please do not skip this process to ensure a uneventful registration process.

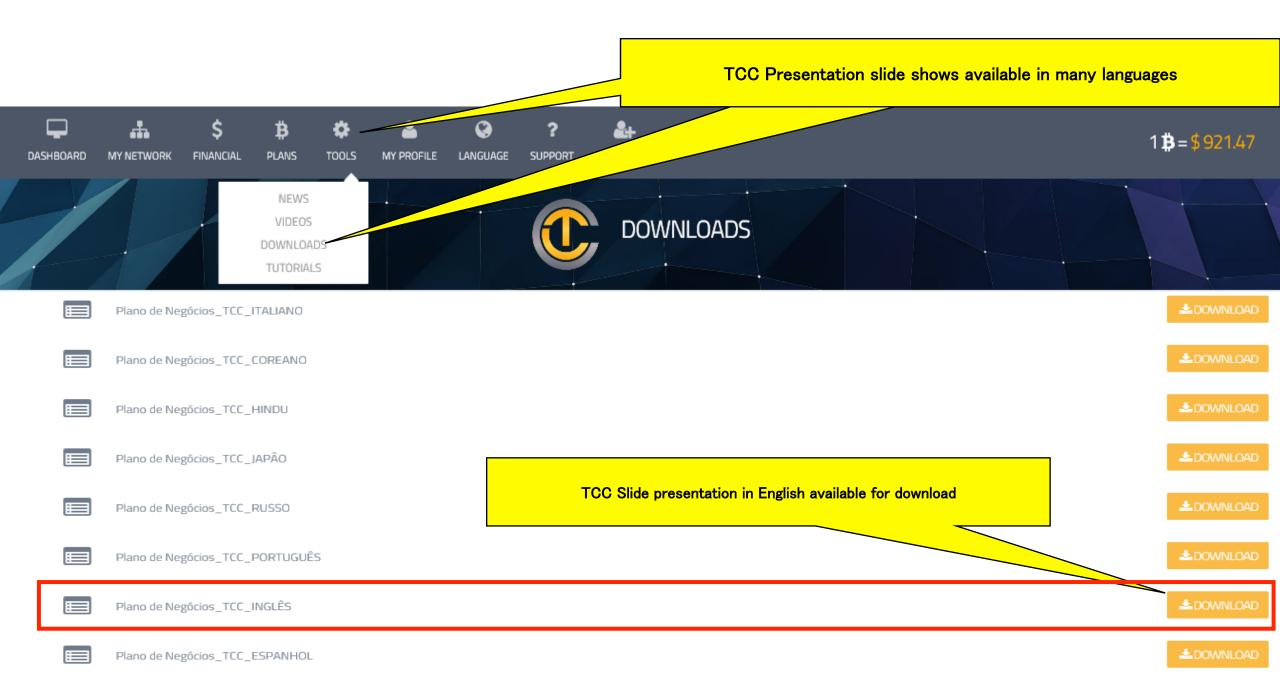
Dashboard features

① Overview page of your investment	6 Overview of your infor- mation, register your BTC wallet	① Trade commissions	① Your trader rank	② Cycle counter03	
② Overview of your network and downline	⑦ Select your language	① Trade investment	① Days or trader remaining	To select your trading risk level for the week (to me done every)	
③ Overview of past investment and search for hash, withdraw BTC	8 Contact TCC e-mail address	(13) Wallet funds	18 Total trading profit	for the week. (to me done every Monday!)	
④ Purchase BTC plans for TCC	9 Sign up new people	If Total profits from commission and trade	19 Cycle counter 01		
⑤ Downloads: manuals, promotion videos, etc. (in multiple languages)	1 Commission by referral	(15) Reinvestment bonus indicator	② Cycle counter02		
Commission (1)	WALLET Trade	VALLET Exchange 2.67500000 BTC dents avoid 1000 Editors avoid 10000 Editors avoid 10000 Editors avoid 1000 Editors avoid 1000 E	оосоо втс	nings (14)	
REINVEST BONUS Track your earnings total.	MY PACKAGE SENIOR TRADI Total deposited: 5x value deposited: 26.75000000 BTC	eral amount departments - 33000000 BTC irrent total: 2.67500000 BTC ER 5.35 BTC 5	MY QUALIFICATION START	NEXT QUALIFICATION	
15 /243	TOTAL TRADER 0 .60827494 BT0	18	TRADE WORK ON Mode: ALTOMATE Trade risk	-	
CYCLE01 (19) 15 /36	CYCLE 02 20 86	CYCLE 03 21 86	MEDIUM RISK Oper	ating value: 2.67500000 BTC	

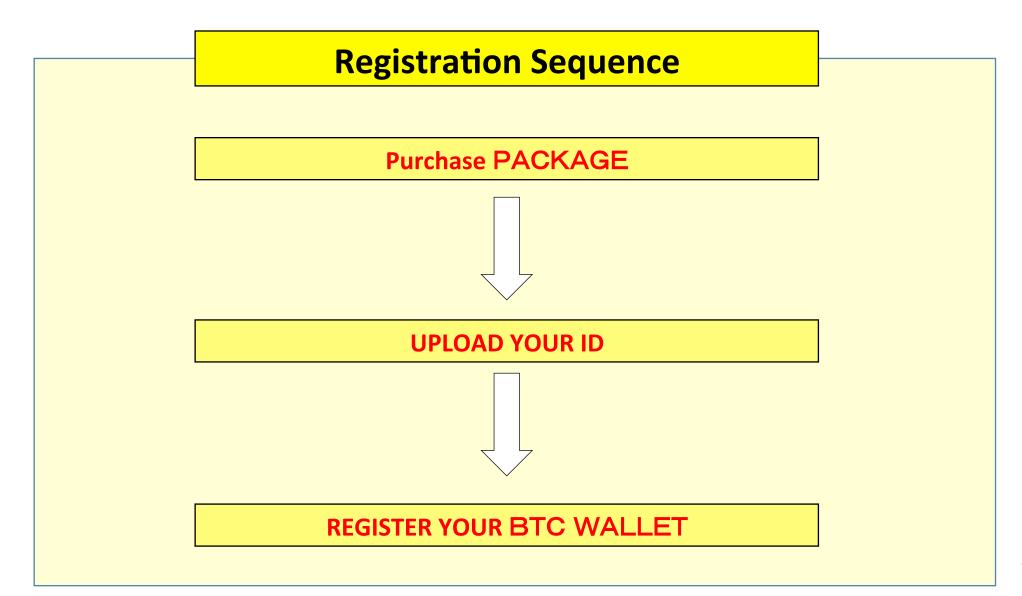


QUALIFICATION PLAN

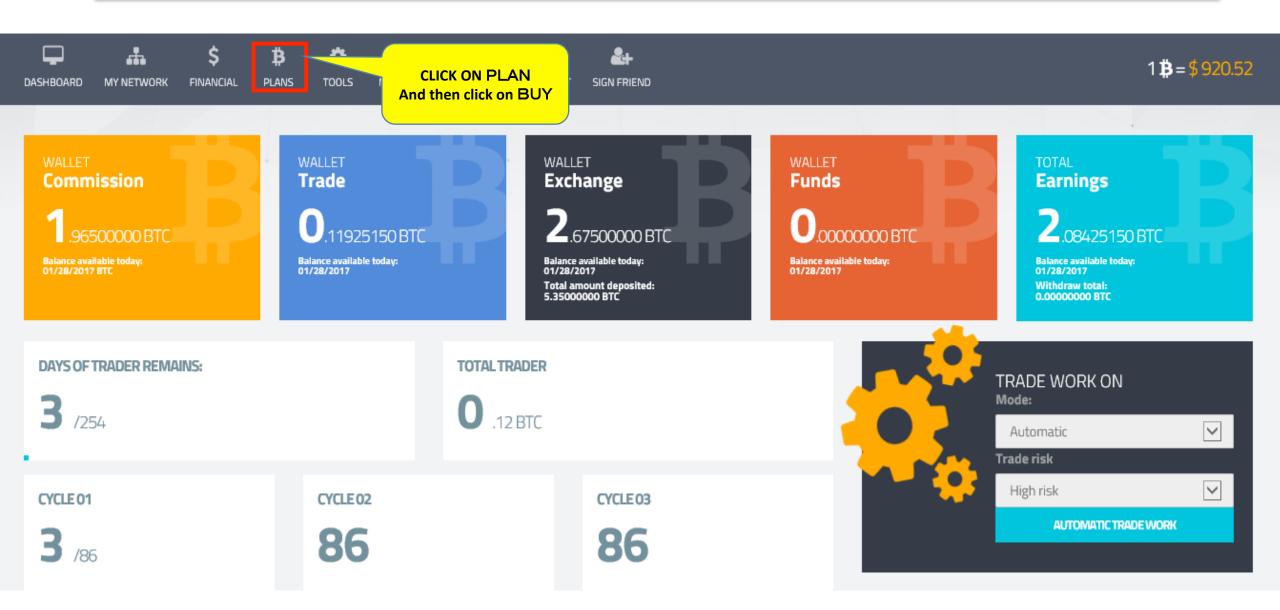




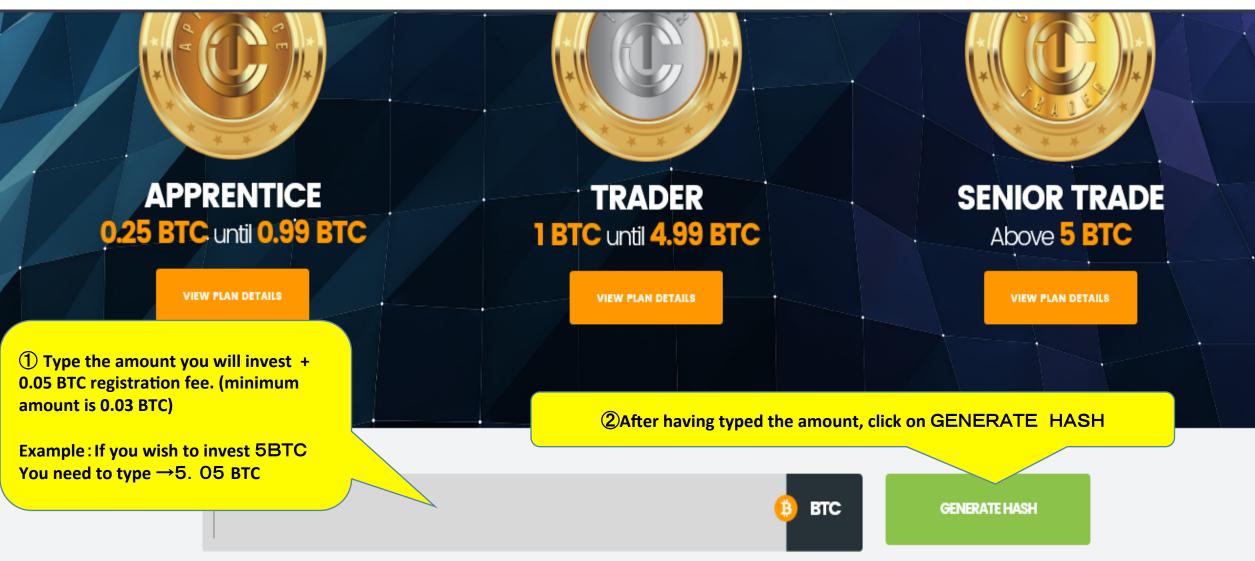
3 Package purchasing instructions



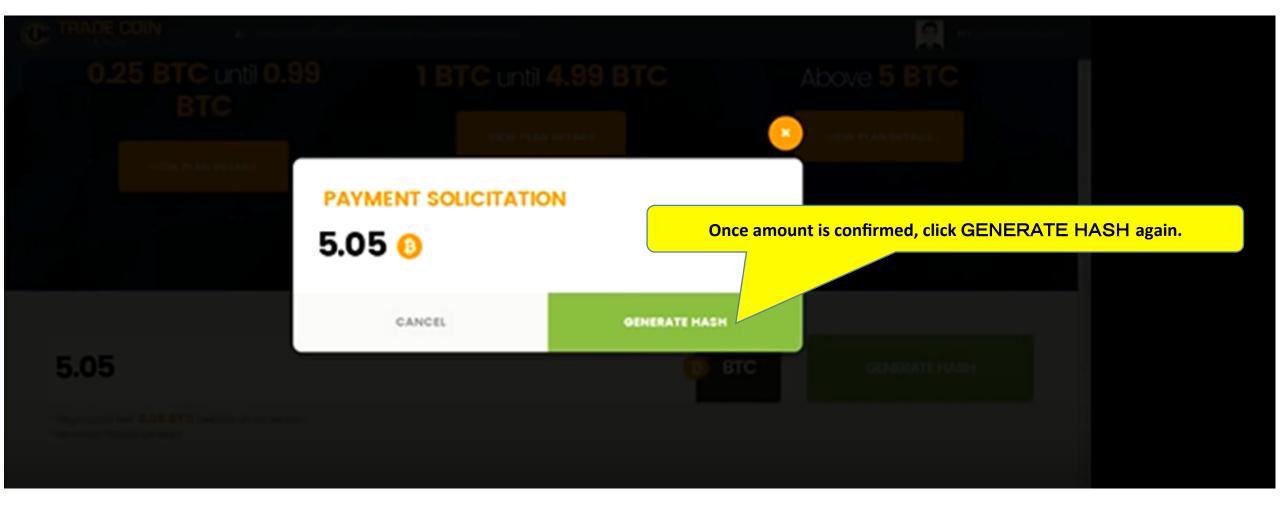
3 Package purchasing instructions $1 \swarrow 6$



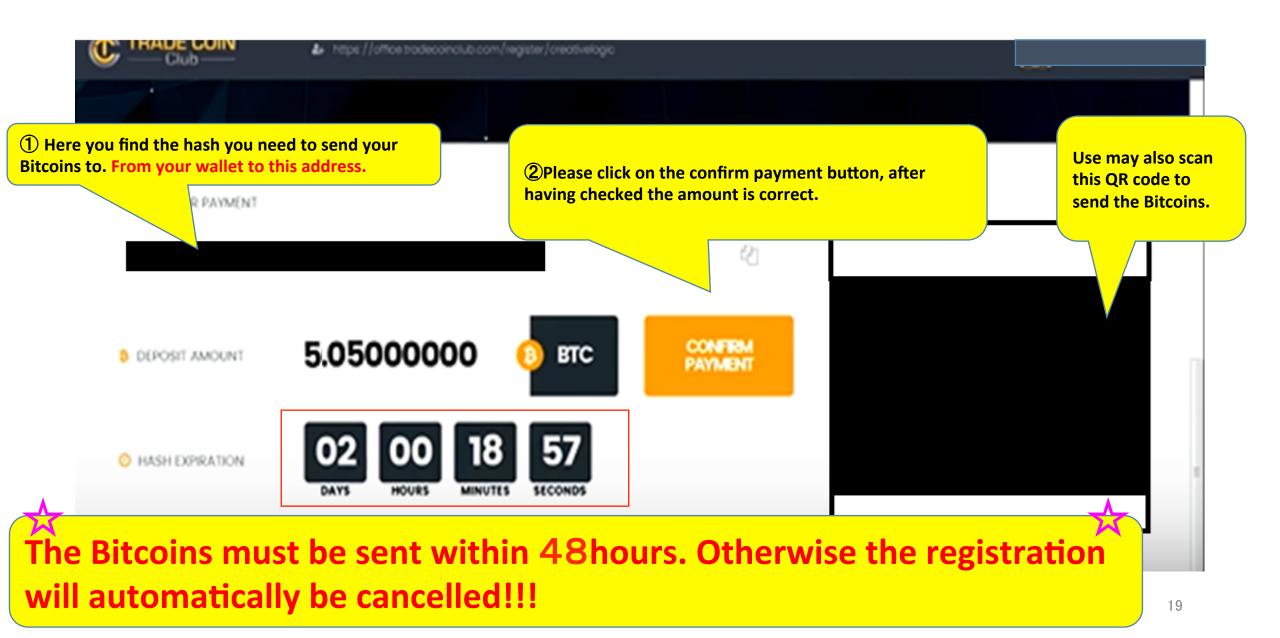
3 Package purchasing instructions $2 \swarrow 6$



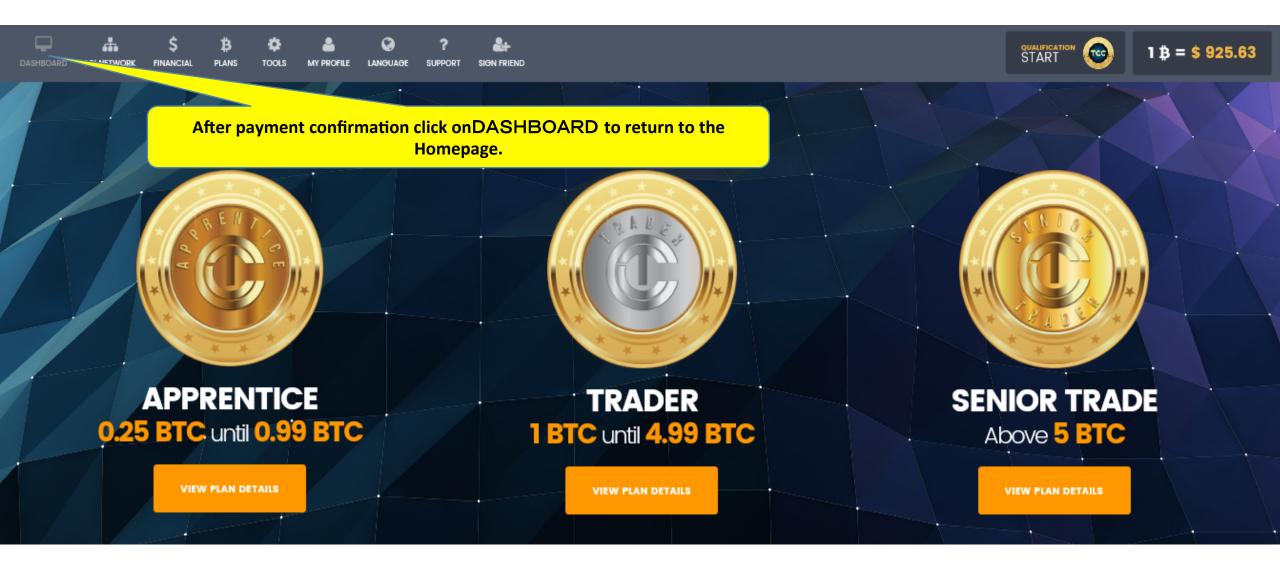
* Registration fee: 0.05 BTC debited on 1st deposit * Minimum deposit amount: 3 Package purchasing instructions $3 \swarrow 6$



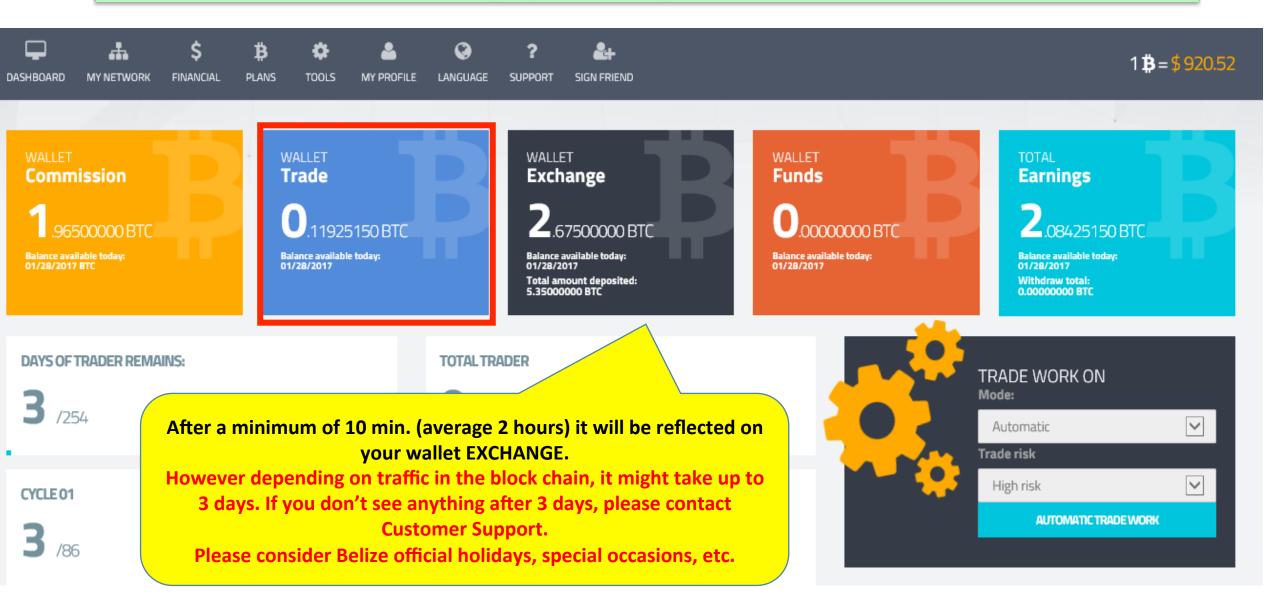
3 Package purchasing instructions $4 \swarrow 6$



3 Package purchasing instructions $5 \swarrow 6$

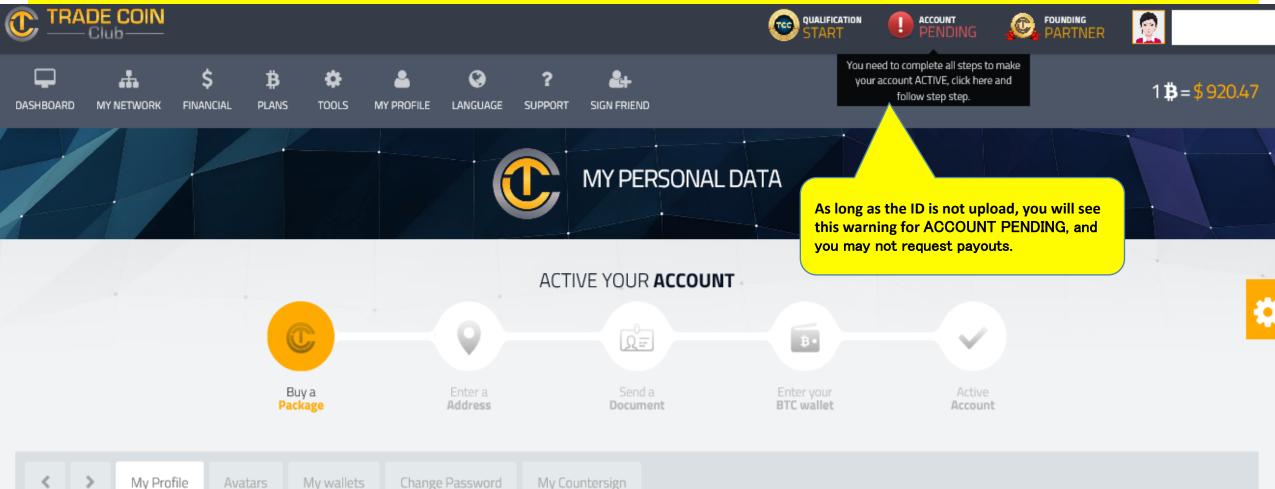




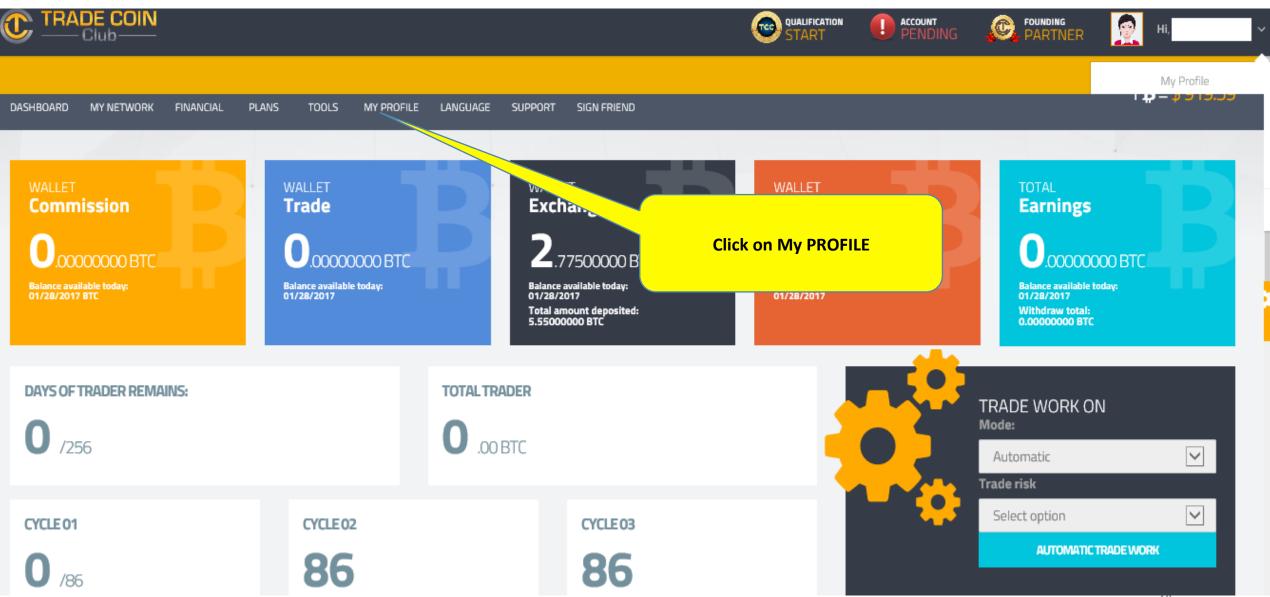


4 ID registration instructions

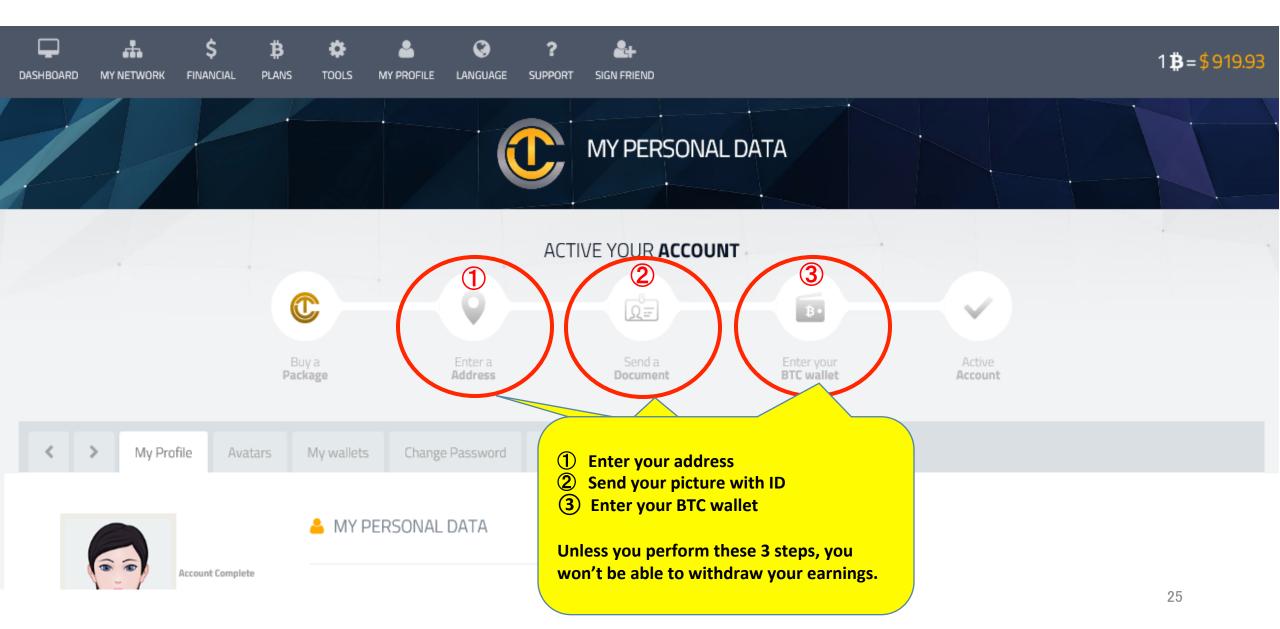
★IMPORTANT★ UNLESS YOU UPLOAD YOUR ID, YOU MAY NOT WITHDRAW YOUR EARNINGS.



4 ID registration instructions 1/7



4 ID registration instructions 2/7



4 ID registration instructions 3/7

	Name your name	Country your country			
CHANGE PROFILE PICTURE	I.D or Passport				
CREATE AVATAR	your passport or ID number				
	Mothers Name				
	Type your full mother's name				
The information in the red boxes Is already in the system. To change	Nickname	Birthdate			
	Choose your nickname	Type your date of birth			
	Gender	Marital State			
them you need to contact Customer Support!	Select your gender	select your marital state			
	Phone	Cell Phone			
	Type your phone number	Type your Cell phone number			
	E-mail				
	Y	/our E-mail			
	🔔 DOCUMENTS				

4 ID registration instructions 4/7

2 DOCUMENTS

Congratulations to everyone for being part of this great

opportunity.

So that we can know exactly who our members are, and it is necessary to send your documentation, as from the verification of the documents sent you will have access to all our tools and you will be able to make financial movements within your BO.

Our process is very fast and up to 48 hours will be checked all your documents. Thanks again for being part of this great project! Trade Coin Club Today is yesterday's tomorrow!

Attention:

1 - The photo of the document must be sent to your Face Profile.

2 - the data inside the backoffice must be properly filled.

ADD DOCUMENT



Į₹.

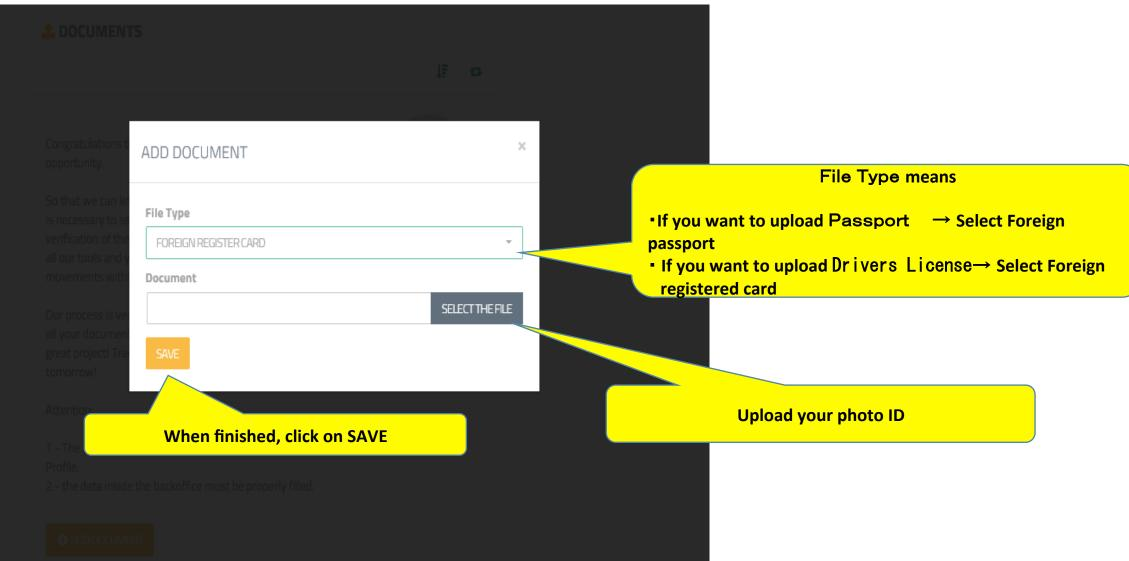
13

Take a picture with a valid governmet ID (that shows your face). We suggest you ask someone to take that photo for you.

Click on ADD DOCUMENT

27

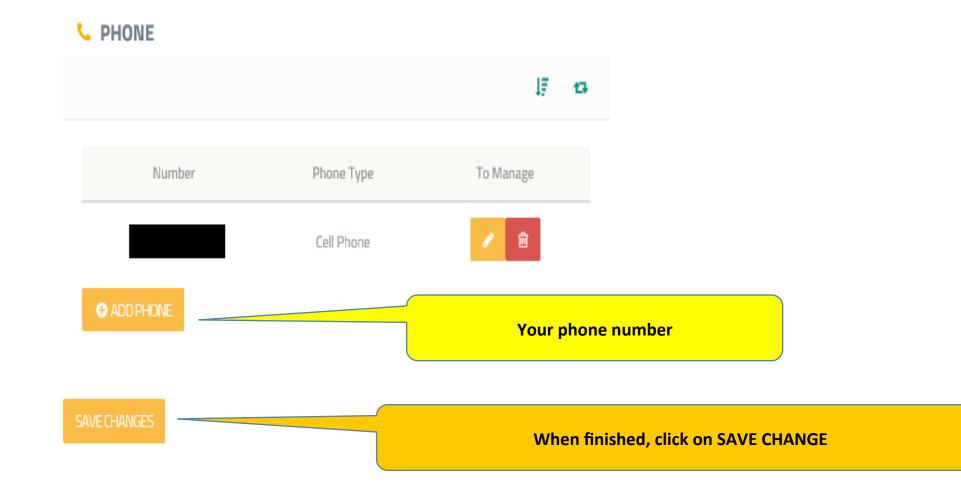
4 ID registration instructions 5/7



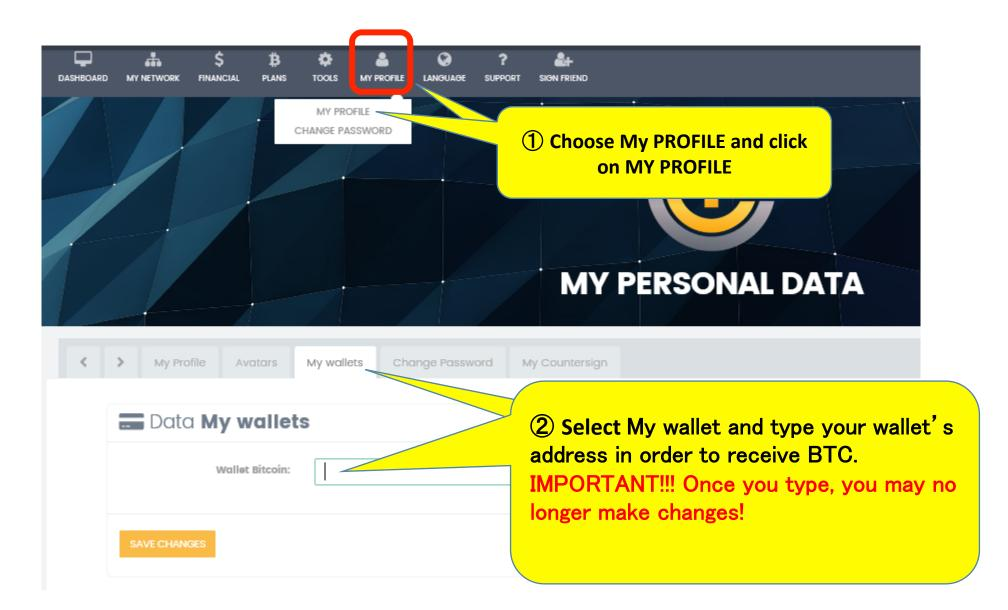
If you want to upload Passport 6/7

		Click on ADD A	DDRESS		
	State	City	To Mi	anage	
Japão	ADD ADDRESS				×
	Country	State		Zip Code	
	Select your country	you	r state	Your Postal code	
PHONE	City		Neighbor	hood	
	Your	Your city		If relevant, type your neighborhood	
	Address				
Nu		You	ur address		
08057	Number	Complen	nent		
	House number		Apartment na	me and or number	
	SAVE				

If you want to upload Passport 7/7




5 BTC wallet, registration instructions



6 Withdraw instructions (profit commission reinvestment)

6 Withdraw instructions 1/4



6 Withdraw instructions 2/4

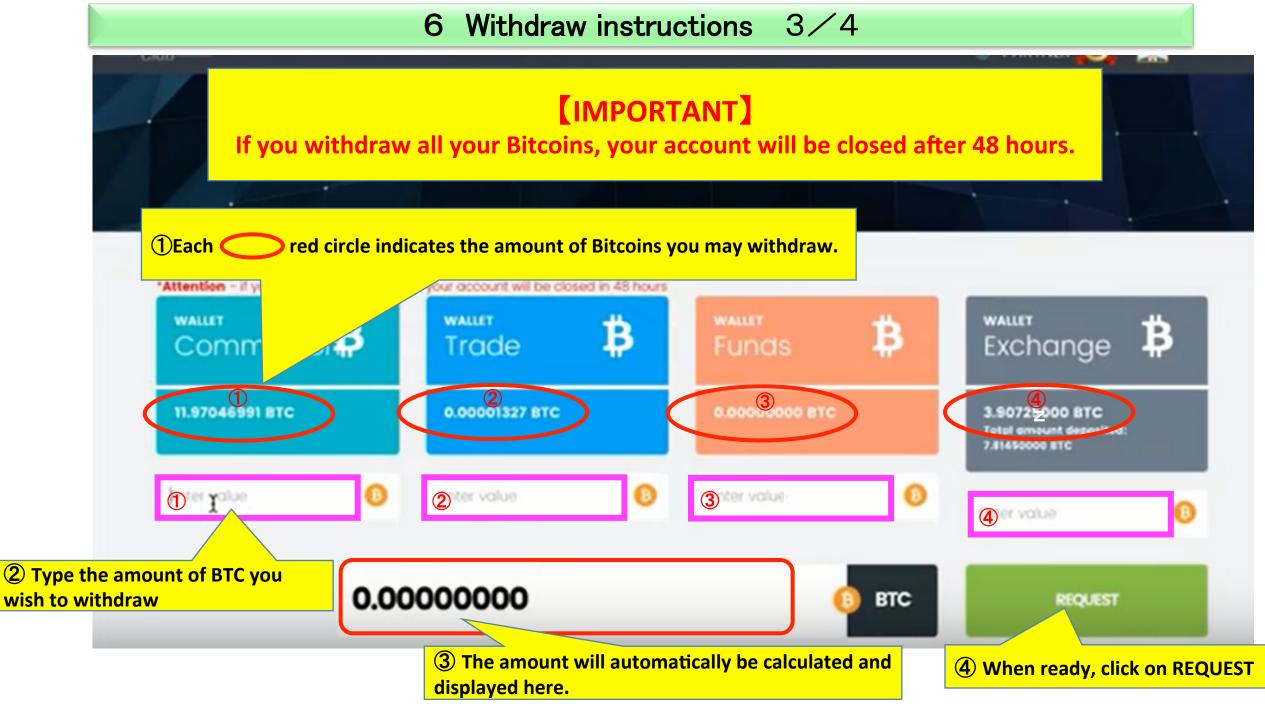
Warning

Can not request withdrawal, you need to have approved document!

[IMPORTANT]

Unless you upload your ID, you may not withdraw from your account! (You will automatically be redirected to Dashboard)

From 0.0300000 BTC

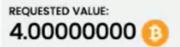


6 Withdraw instructions 4/4

*

WITHDRAL REQUEST

WITHDRAL REQUEST



SERVICE FEE:

- 0.32000000 🕕

8.6800000 B

xPass

Use password for:

MegaUpload

MegaUpload2

① All amounts that you request to withdraw are subject to a 8% service fee.

②Type your login password and click on the "Token button" (hidden in this image)

③ Check your Email for to collect the Token (code)

(4) Go back to this page and type your Token

(5)When finished, click on REQUEST

CANCEL

REQUEST

7 Wallet Funds instructions

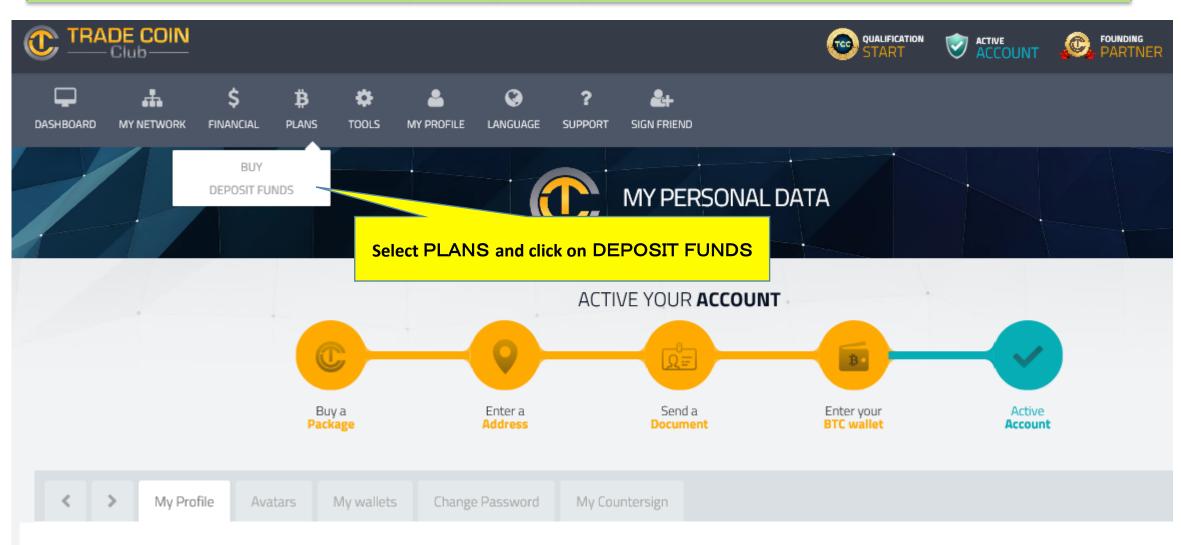
7 Wallet Funds instructions

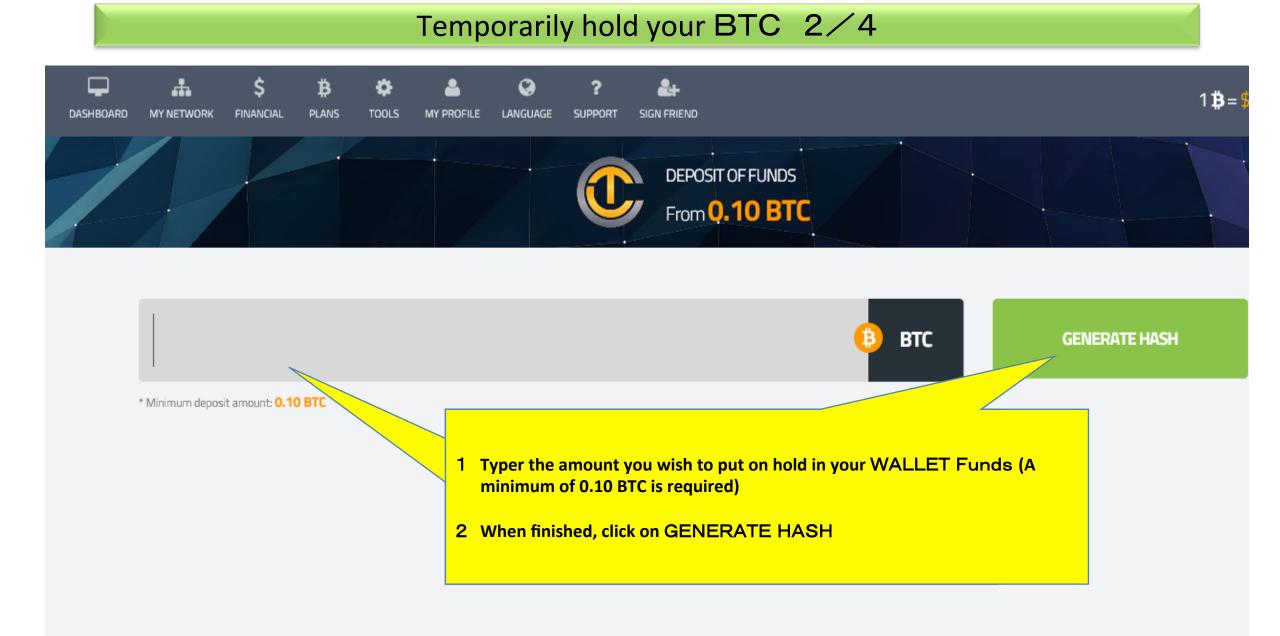


WALLET Funds has the following features:

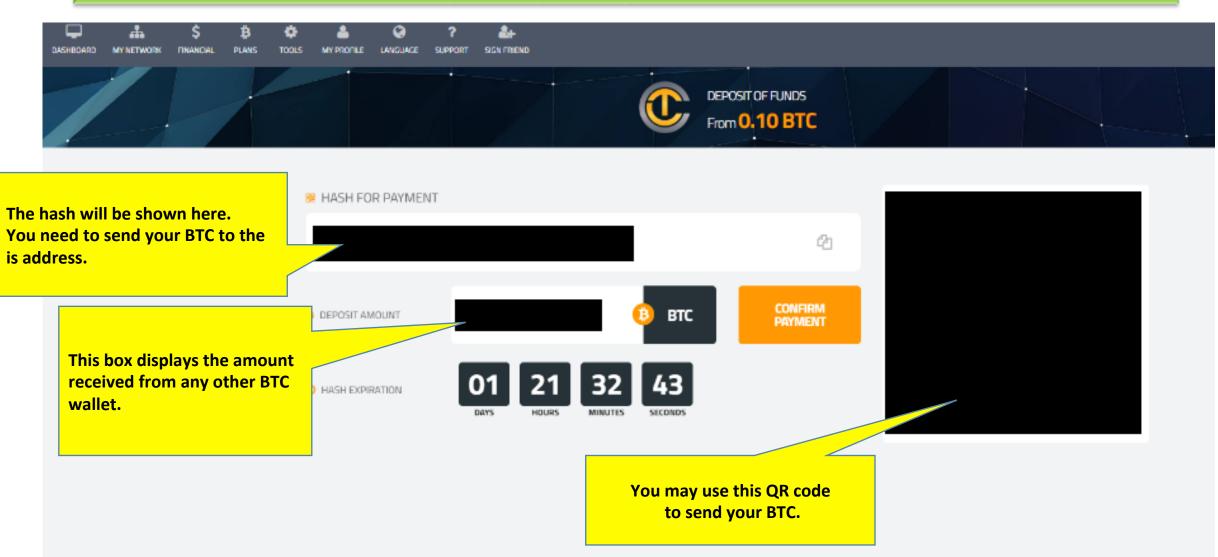
- 1 Temporarily hold your BTC (Functions as a wallet)
- 2 You may send other users' WALLET Funds your BTCs (used for funds transfers)

Temporarily hold your BTC 1/4

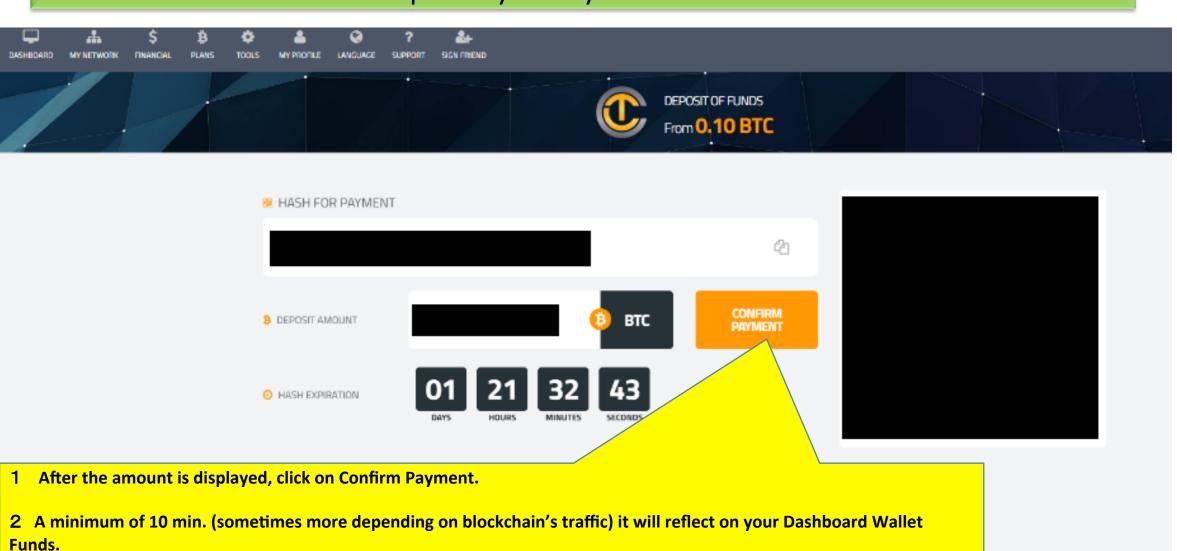




Temporarily hold your BTC 3/4

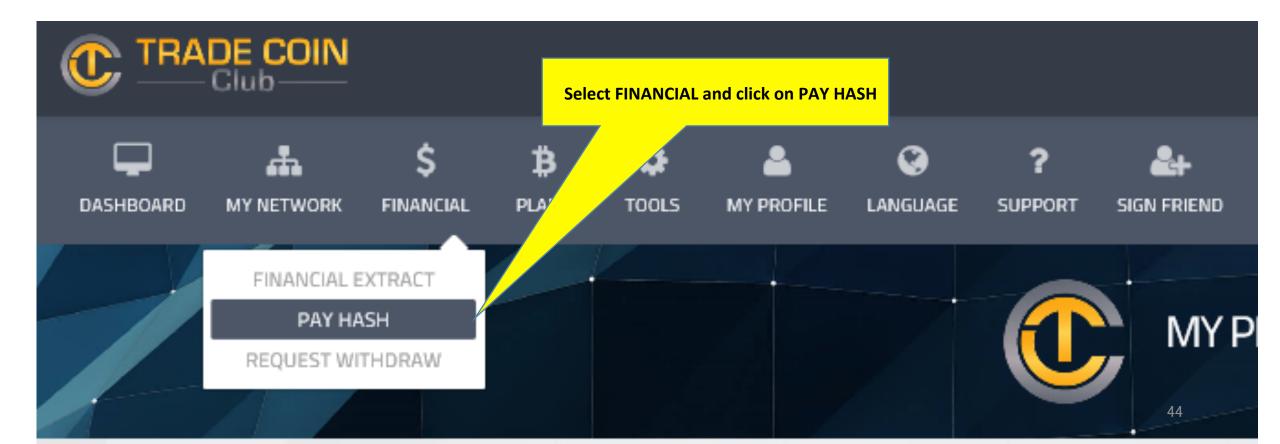


Temporarily hold your BTC 4/4

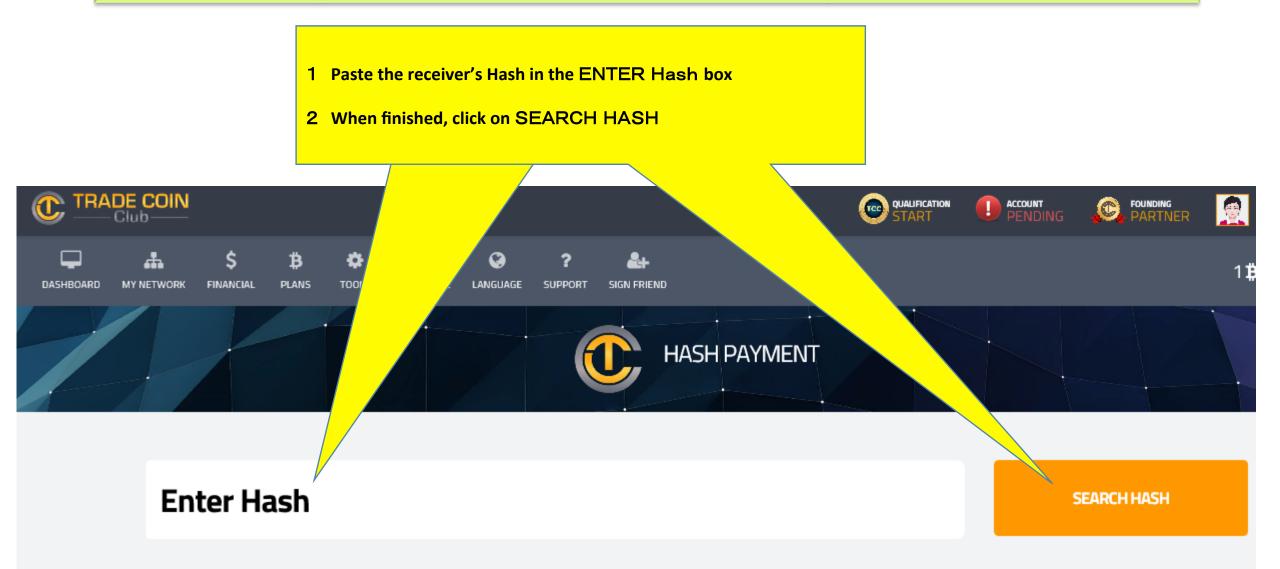


You may send other users' WALLET Funds your BTCs 1/3

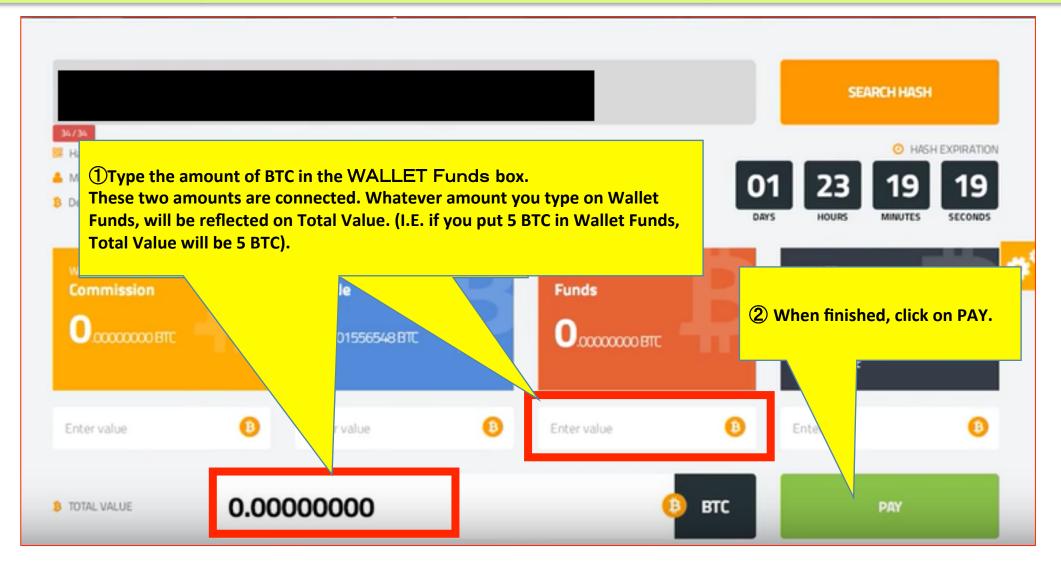
You may use this function to fund new accounts that you sponsor and/or to transfer funds to other TCC members. Please see picture below for the instructions.



You may send other users' WALLET Funds your BTCs 2/3



You may send other users' WALLET Funds your BTCs 3/3

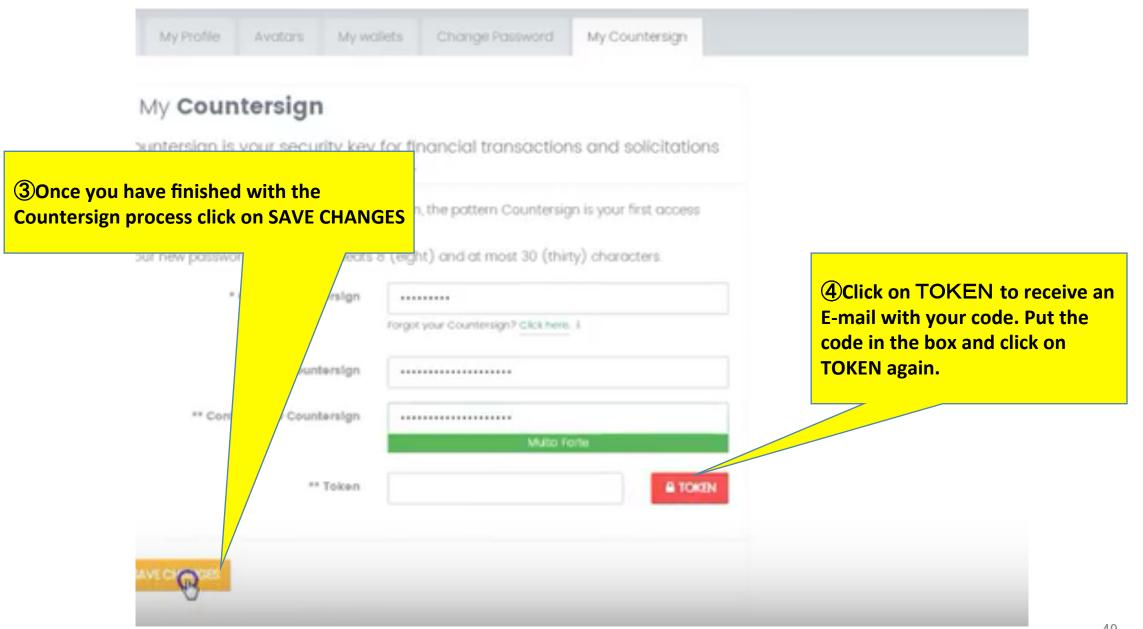


Before doing this, make sure you have communicated with the other party. This will avoid unnecessary confusion!

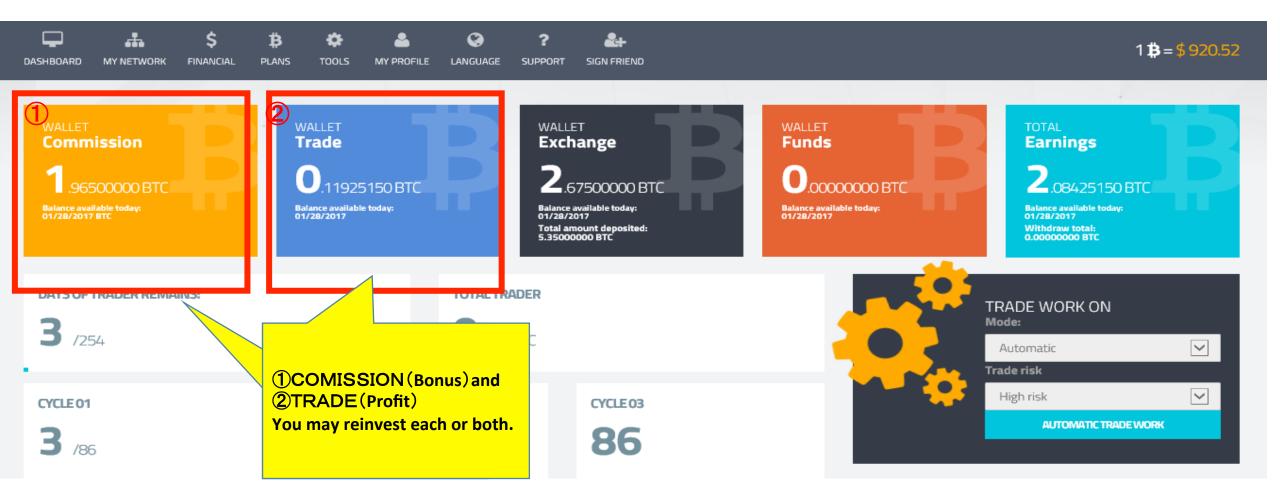
8 Reinvestment of profit and commission instructions

8 Reinvestment of profit and commission instructions 1/15My Countersign (how to change your password) **MY PERSONAL DATA** My Profile My wallets Change Password My Countersign Avatars (1) Choose My PERSONAL DATA and My Countersign click on My Countersign puntersign is your security key for financial transactions and solicitations 'ough your Office Trade Coin Club. case you have never created an Countersign, the pattern Countersign is your first access word to office. our new password must have at leats 8 (eight) and at most 30 (thirty) characters. * Current Countersign Forgot your Countersign? Click here ** New Countersign **(2)**Type your old password and then create a new one ** Confirm New Countersign and confirm. A TOKEN ** Token

8 Reinvestment of profit and commission instructions 2/15

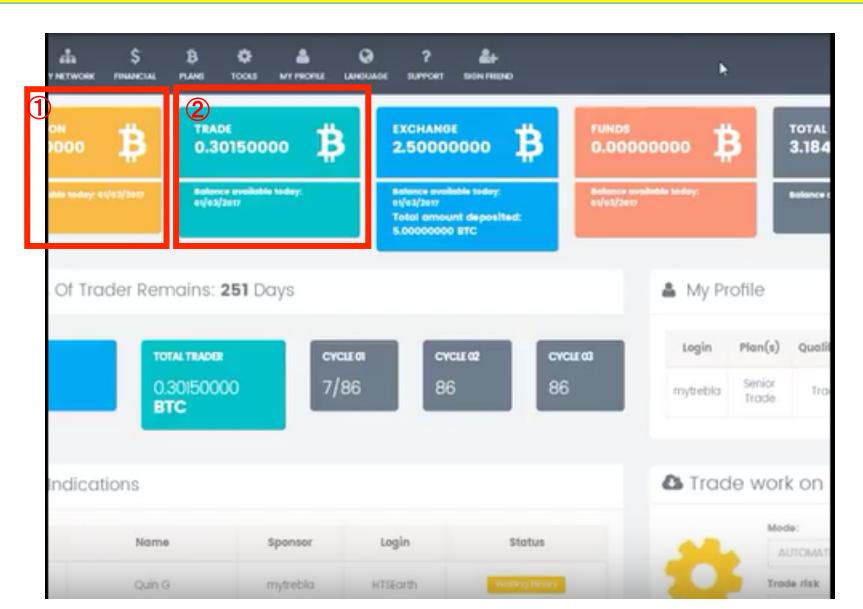


8 Reinvestment of profit and commission instructions 3×15

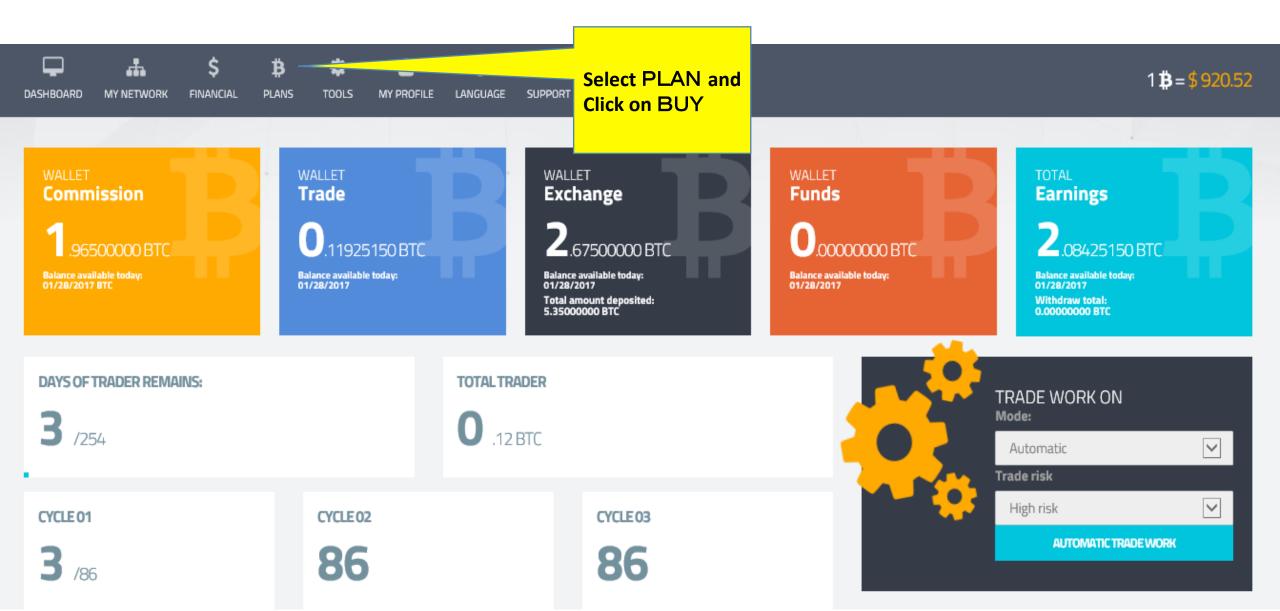


8 Reinvestment of profit and commission instructions $4 \swarrow 15$

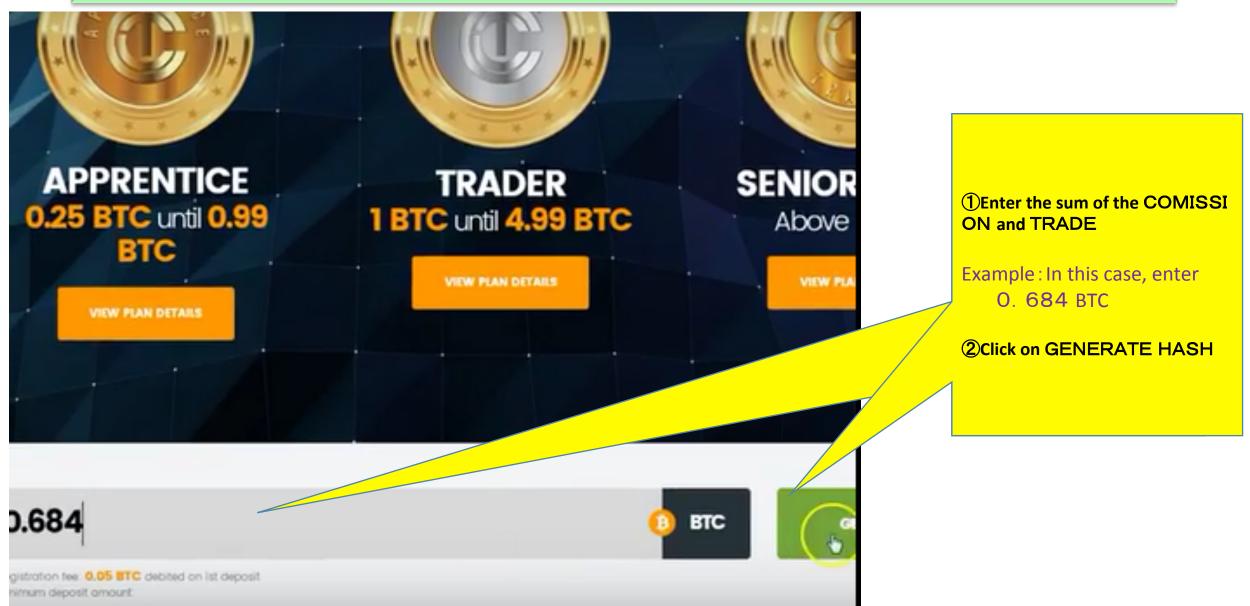
Example: ①COMISSION 0. 3825BTC and ②TRADE 0. 3015 BTC. = 0.684 BTC reinvestment



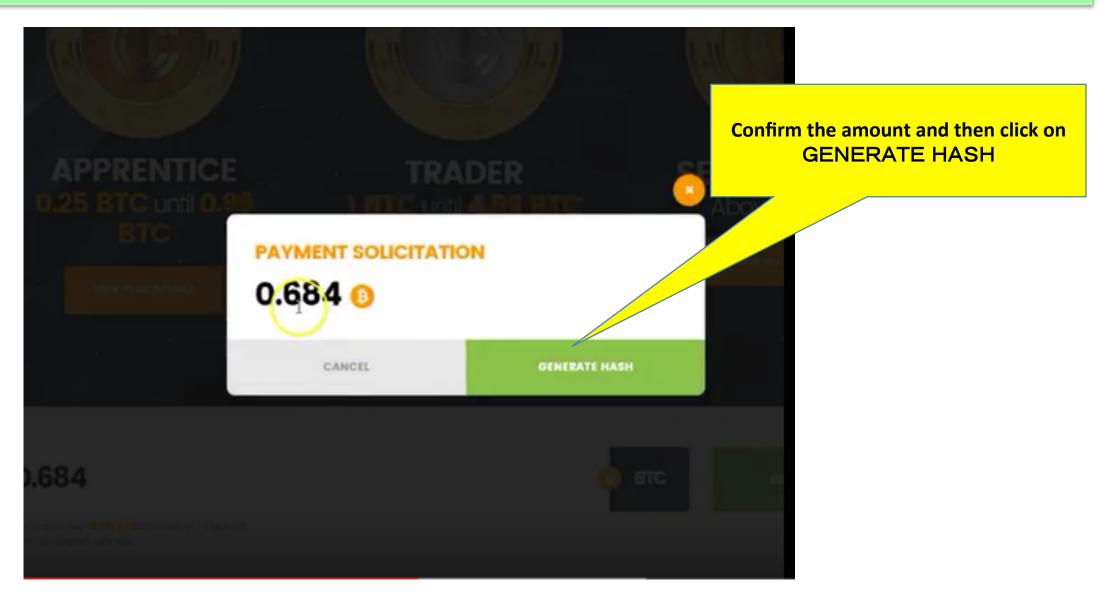
8 Reinvestment of profit and commission instructions 5×15



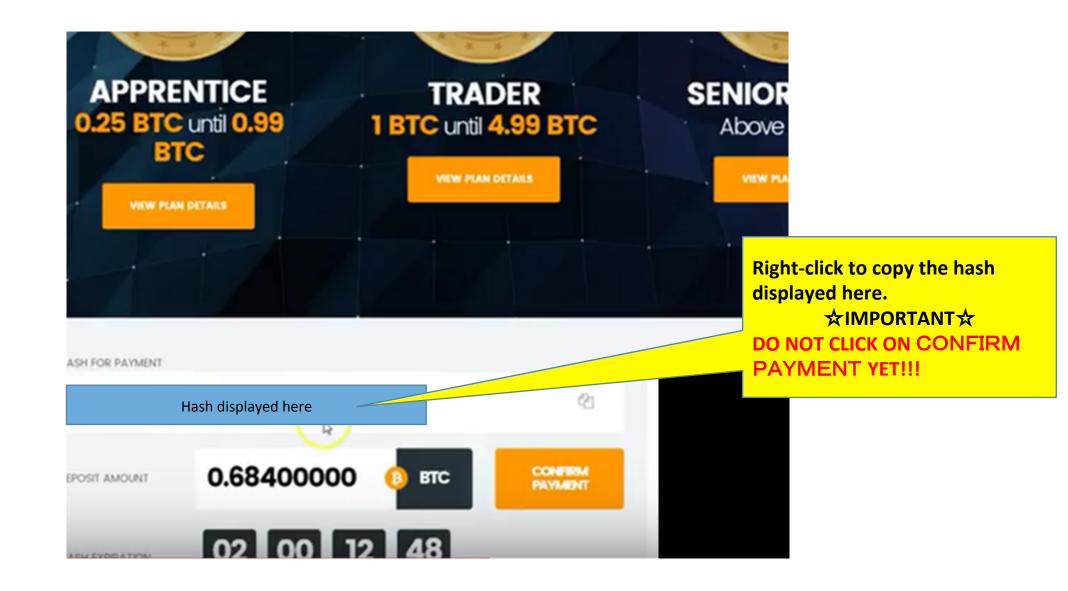
8 Reinvestment of profit and commission instructions $6 \swarrow 15$



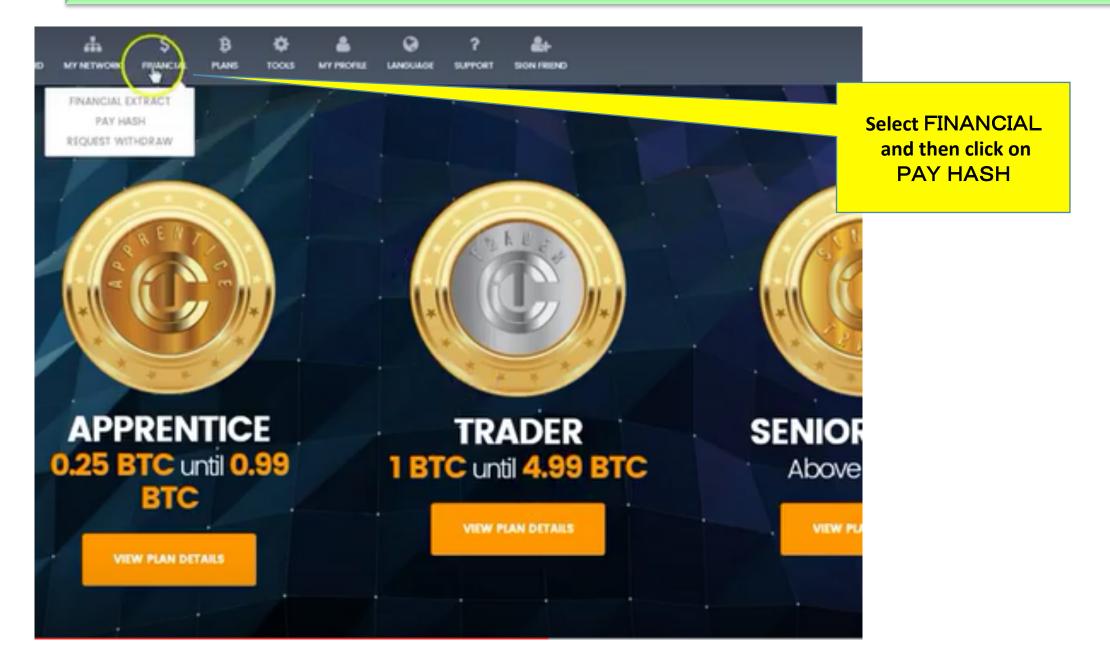
8 Reinvestment of profit and commission instructions 7×15




8 Reinvestment of profit and commission instructions 8×15



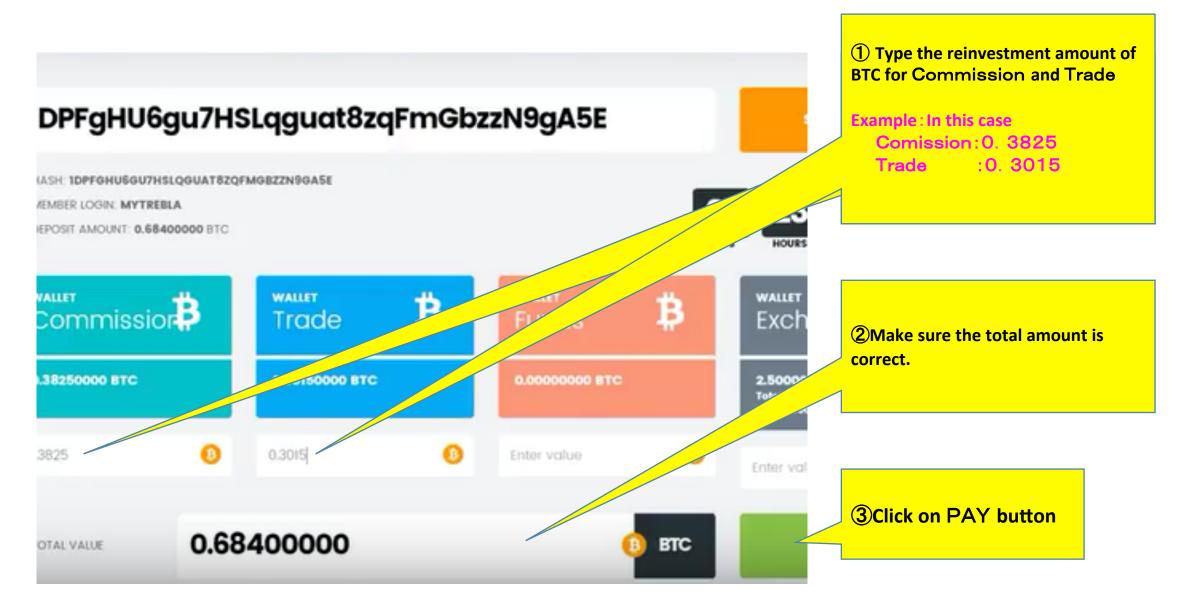
8 Reinvestment of profit and commission instructions 9/15



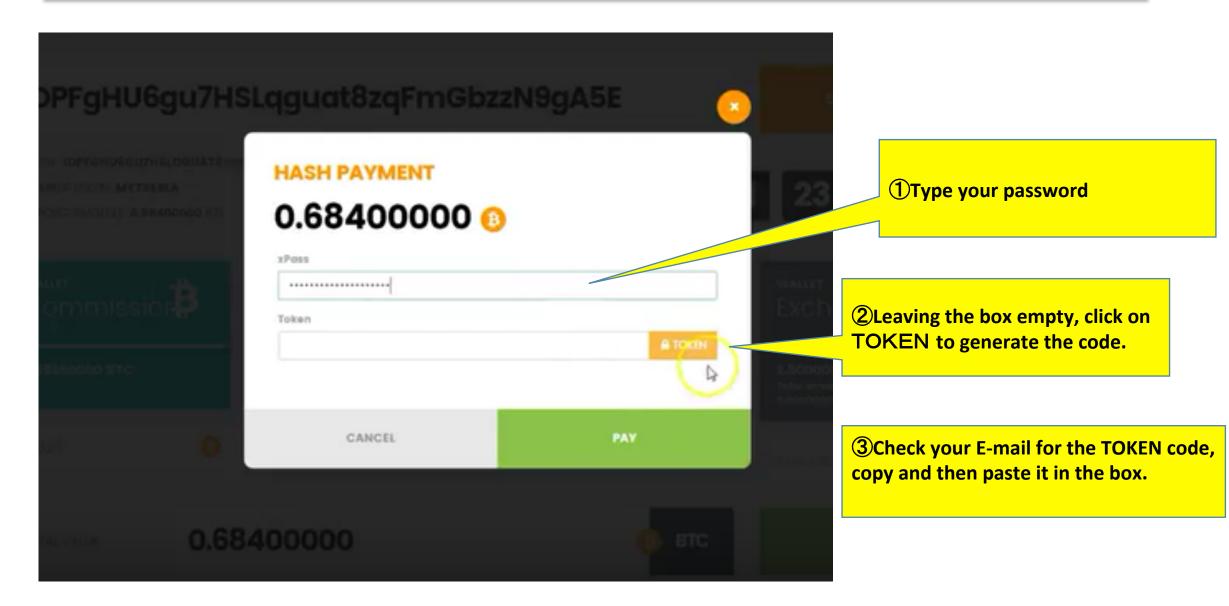
8 Reinvestment of profit and commission instructions 10/15




8 Reinvestment of profit and commission instructions 11/15



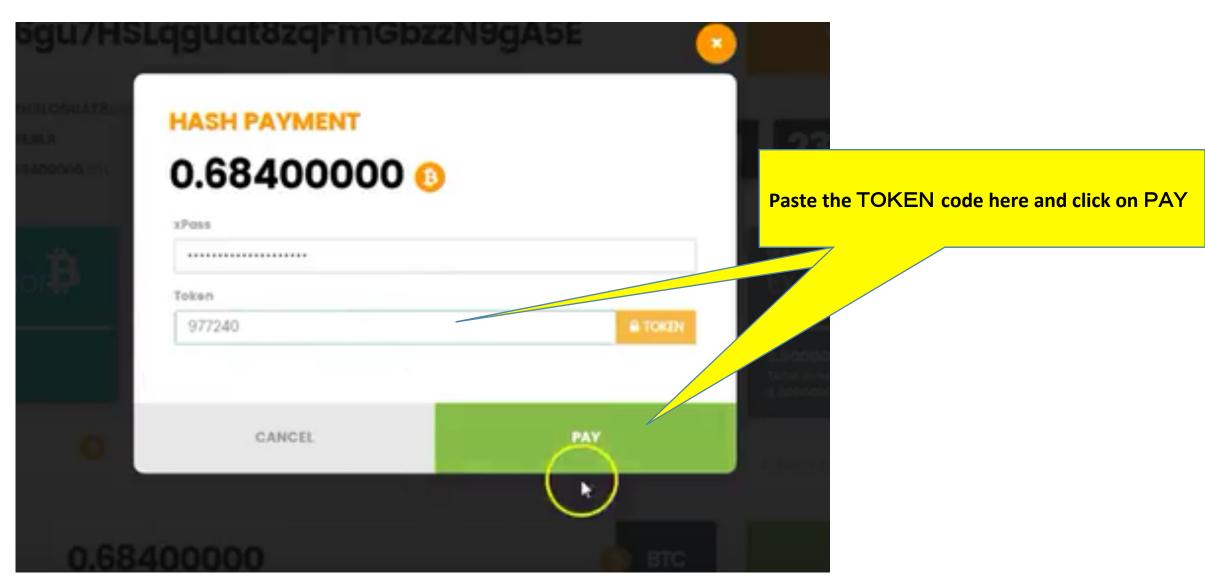
8 Reinvestment of profit and commission instructions 12/15



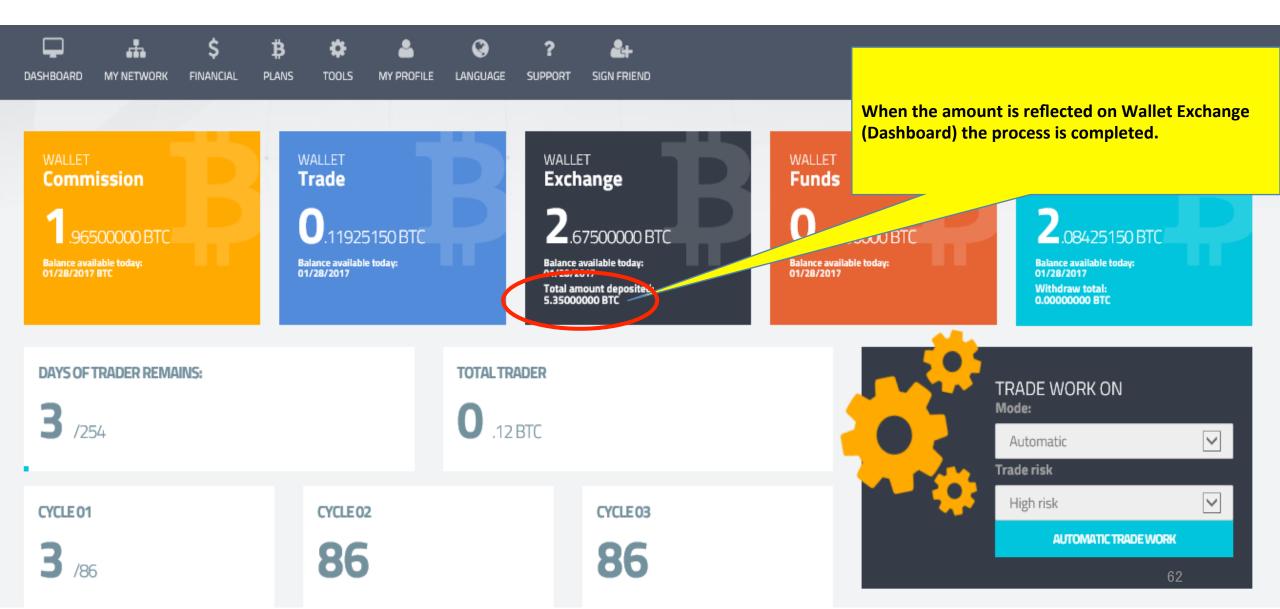
8 Reinvestment of profit and commission instructions 13/15



8 Reinvestment of profit and commission instructions 14/15



8 Reinvestment of profit and commission instructions 15/15



9 Important notes

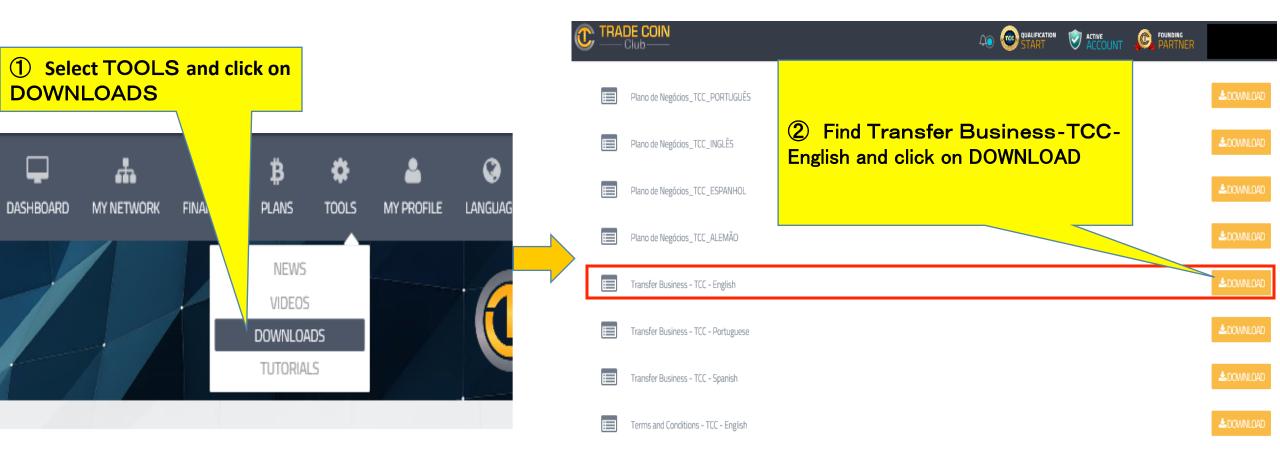
☆ABOUT TRADE WORK ON☆

DASHBOARD MY NETWORK FINANCIAL P WALLET Commission 1.9650000 BTC Balance available today: 01/28/2017 BTC	of 3). Use UTC (London time) f avoid problems! If you miss to do this set the whole week! However, your contract	to select the Trade risk lev rom 0:00 to 24:00 check yo ting, the software won't tr will be extended for the sa ou won't be losing trade d	our time zone to rade for you for ame amount of	TOTAL Earnings 2.08425150 BT Balance available today: 01/28/2017 Withdraw total: 0.00000000 BTC	1 ‡ = \$ 920.52
DAYS OF TRADER REMAINS: 3 /254	TOTAL TR	RADER 2 BTC		TRADE WORK ON Mode: Automatic Trade risk	
CYCLE 01 3 /86	CYCLE 02 86	CYCLE 03 86		High risk	MORK

10 Transfer form

10 Transfer form 1/3


The transfer form is used only if you decide to sell or transfer the account to another person. You may download it from the Back Office. You need to send the new owner's data to TCC in order to finalize the procedure.



10 Transfer form 2/3



REQUEST FOR THE TRANSFER OF BUSINESS CENTER TRADE COIN CLUB



further measures.

① Current username	12 SSN / ITTN
② password	① desired username
③ Name of affiliate	14 password
④ SSN / ITTN (if applicable)	(15) alternative username
5 Address	16 address
6 City	① City
⑦ State/Province	18 State/Province
8 Postal code	19 Postal code
9 Phone number with area code	Phone number with area code
1 E-mail address	I E−mail address
① Purchaser name	② Reason for transfer request

Conditions for Exchange of Ownership

1 The assignoris prevented from making new membership in the club for a period of 90 days, counting from the date held.

2 All points accumulated in the binary will be flushed upon transfer

3 Affiliates who sign this agreement agree not to communicate or contact any members of their downline for a period of one year from the date of transfer. Any refusal to comply with this agreement will result in the immediate termination of this account and eventual adoption of further measures.

10 Transfer form 3/3

Phone: ()	
Address:	6
Phone: ()	8 /
Date:	<u>(12)</u>
Phone: ()	
Address:	(16)
Phone: ()	(18)
<u></u>	
~	
an oe used in neu or witness	es.)
ormation:	
charged for transfer.	
5BTC on my login as paymer ansfer	it, to process this
Date:	(25)
	Date: Phone: () Address: Phone: () Address: Address: 20 20 20 20 20 20 20 20 20 20 20 20 20

① Signature of seller	15 Print name
② Date	16 Address
③ Witness	① Witness
④ Phone	18 Phone
5 Print name	19 Print name
6 Address	20 Address
⑦ Witness	② Signature of business sponsor
8 Phone	22 Date
9 Print name	23 Print name
1 Address	24 Signature
(1) Signature of Purchaser	25 Date
① Date	
13 Witness	
14 Phone	

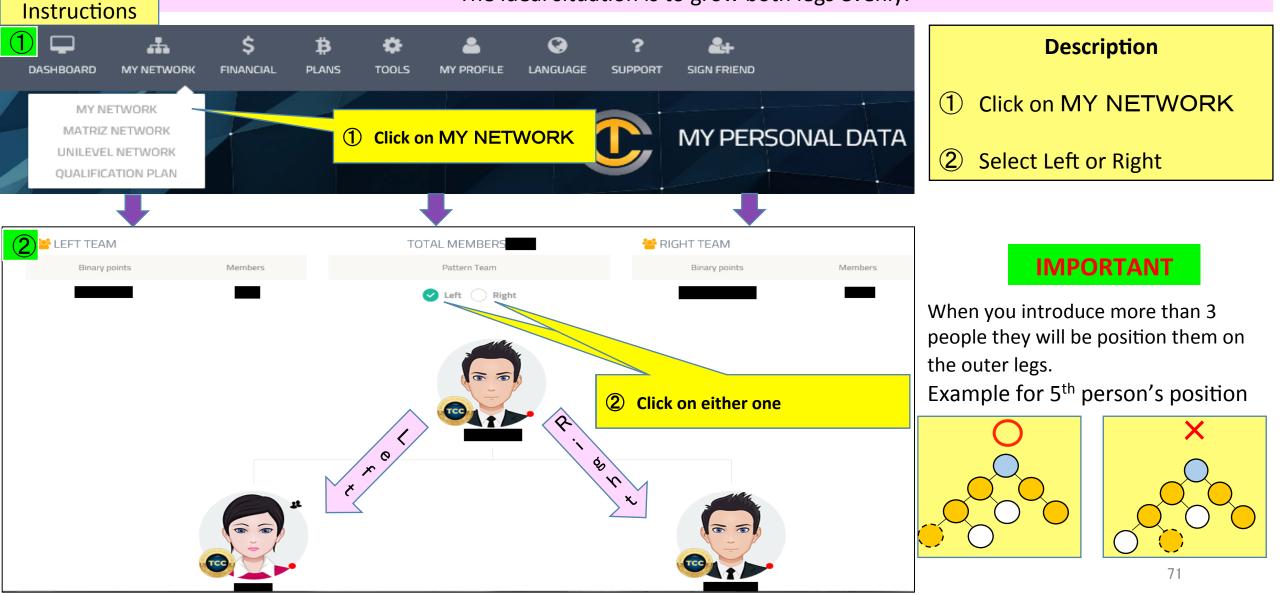
11 Foot notes

FAQ

Question	Answer	
How long does it take before I get answers from Customer Support?	Normally it is within 24 hours, except during Belize official holidays or other unforeseen circumstances.	
How long does it take for my BTC to reach my account when I make a deposit?	Minimum 10 min., average 2 hours. It might take up to 3 days depending on blockchain traffic and Belize holidays. If you don't have it after 3 days, please contact Customer support.	
Tell me about the picture ID policy	TCC has a very strict policy concerning ID compliance. When you upload your picture you need to be holding your ID close to your face. Otherwise it will be rejected. Multiple accounts and fake ID's are punished by account closure, your funds will be lost and you will be banned for life	
How long does it take for me to receive BTC when I request a withdrawal?	Normally it is within 24 hours, except during Belize official holidays or other unforeseen circumstances.	
Is it a depreciation type of investment or is the principal guaranteed?	The principal is not guaranteed nor is it depreciated. You will receive your trading profits and commissions earned.	
When I introduce new people, how does it work for positioning for left or righ positioning?	For detailed explanation, please refer to page 71	

Positioning Guidelines

When you introduce new people, you need to position them left or right. The ideal situation is to grow both legs evenly.



This is how the E-mails from TCC look like for each new sign up in your team

